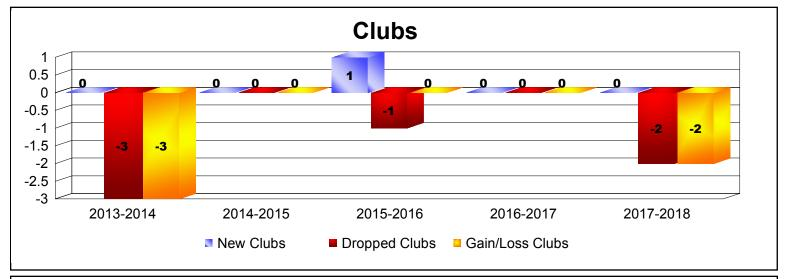
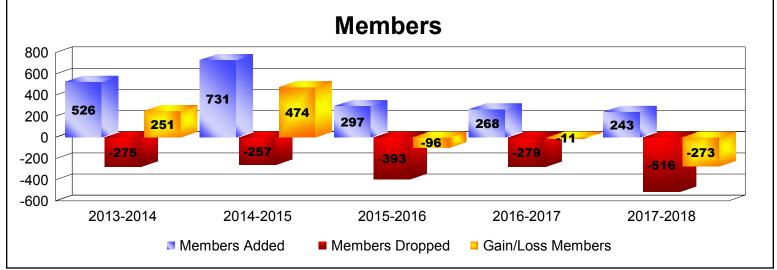
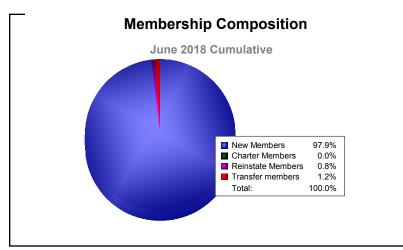
District 337 B

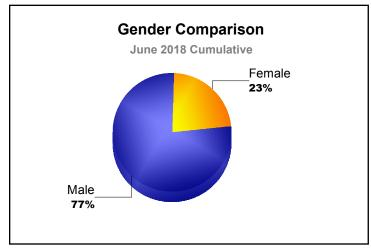
As of June 2018 Cumulative

Year	New Clubs	Dropped Clubs	Gain/ Loss Clubs	New Members	Charter Members	Reinstate Members	Transfer Members	Total Member Added	Total Members Dropped	Gain/ Loss Members
2013-2014	0	-3	-3	517	0	5	4	526	-275	251
2014-2015	0	0	0	726	0	5	0	731	-257	474
2015-2016	1	-1	0	270	20	4	3	297	-393	-96
2016-2017	0	0	0	250	0	17	1	268	-279	-11
2017-2018	0	-2	-2	238	0	2	3	243	-516	-273
Average	0	-1	-1	400	4	7	2	413	-344	69









MBR0065 Page 1 of 1 8/27/2018 9:23:51AM